

# 22-23 Climate Survey for Parents/Guardians

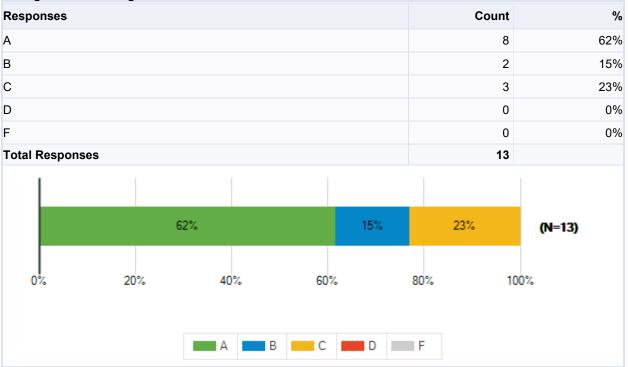
Survey Results

**Bowie Elementary** 

Lamar Consolidated ISD February 1 - 22, 2023



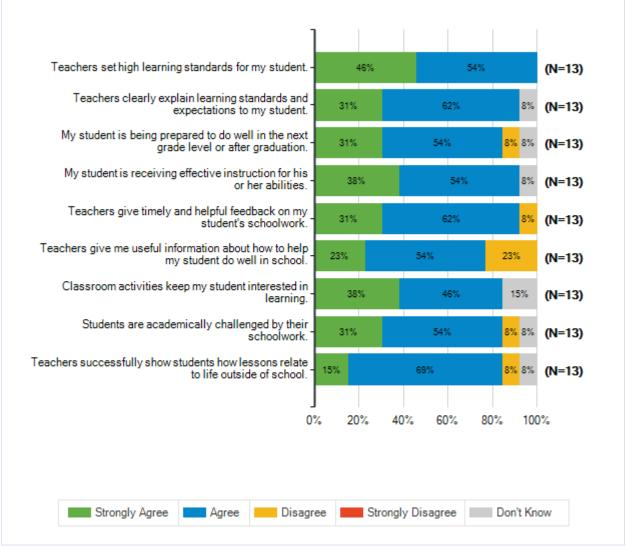
Students receive grades of A, B, C, D or F to report the quality of their work. What grade would you give the overall quality of the education at your student's school? On this scale, A represents outstanding, C is average and F is failing.



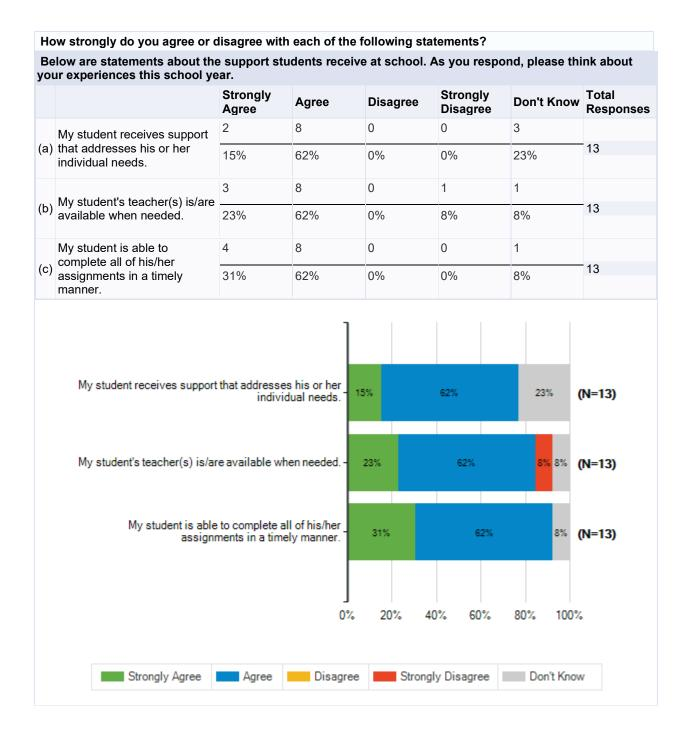
### How strongly do you agree or disagree with each of the following statements?

Below are statements about the quality of education your student receives at this school. As you respond, please think about your experiences this school year.

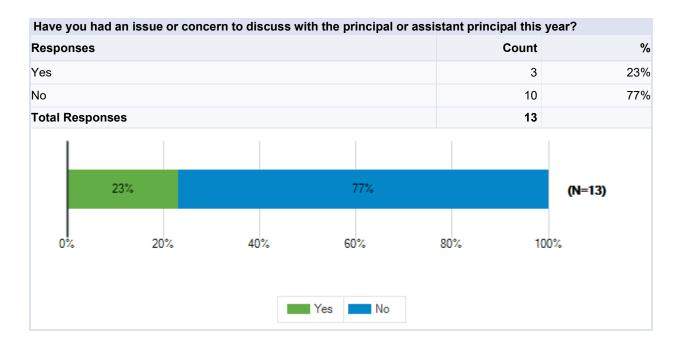
		Strongly Agree	Agree	Disagree	Strongly Disagree	Don't Know	Total Responses
	Teachers set high learning	6	7	0	0	0	
(a)	standards for my student.	46%	54%	0%	0%	0%	13
	Teachers clearly explain	4	8	0	0	1	
(b)	learning standards and expectations to my student.	31%	62%	0%	0%	8%	13
	My student is being prepared	4	7	1	0	1	
(c)	to do well in the next grade level or after graduation.	31%	54%	8%	0%	8%	13
	My student is receiving	5	7	0	0	1	
(d)	effective instruction for his or her abilities.	38%	54%	0%	0%	8%	13
	Teachers give timely and	4	8	1	0	0	
(e)	helpful feedback on my student's schoolwork.	31%	62%	8%	0%	0%	13
	Teachers give me useful	3	7	3	0	0	
(f)	information about how to help my student do well in school.	23%	54%	23%	0%	0%	13
	Classroom activities keep my	5	6	0	0	2	
(g)	student interested in learning.	38%	46%	0%	0%	15%	13
	Students are academically	4	7	1	0	1	
(h)	challenged by their schoolwork.	31%	54%	8%	0%	8%	13
	Teachers successfully show	2	9	1	0	1	
(i)	students how lessons relate to life outside of school.	15%	69%	8%	0%	8%	13



		Strongly Agree	Agree	Disagree	Strongly Disagree	Don't Know	Total Responses
	There is a teacher, counselor, or other staff member to	5	7	0	1	0	
a)	whom my student can go to for help with a school problem.	38%	54%	0%	8%	0%	13
	There is a teacher, counselor, or other staff member to	4	8	0	1	0	
b)	whom my student can go to for help with a personal problem.	31%	62%	0%	8%	0%	13
	Students receive the support they need to prepare for the	5	7	0	0	1	
c)	next grade level/life after high school.	38%	54%	0%	0%	8%	13
	This school offers students a	5	6	1	0	1	
	variety of extracurricular activities.	38%	46%	8%	0%	8%	13
	There is a teacher, counse to whom my student can go			38%	54%	8% (	N=13)
	There is a teacher, counse to whom my student can go to	lor, or other st	problem. taff member	31%	62%		N=13)
			problem.				
	Students receive the suppor the next grade le	t they need to evel/life after h	prepare for igh school.	38%	54%	8% (	N=13)
	This school o	ffers students extracurricul		38%	46%	<mark>8%</mark> 8% (	N=13)
			0%	20% 4	40% 60%	80% 100%	

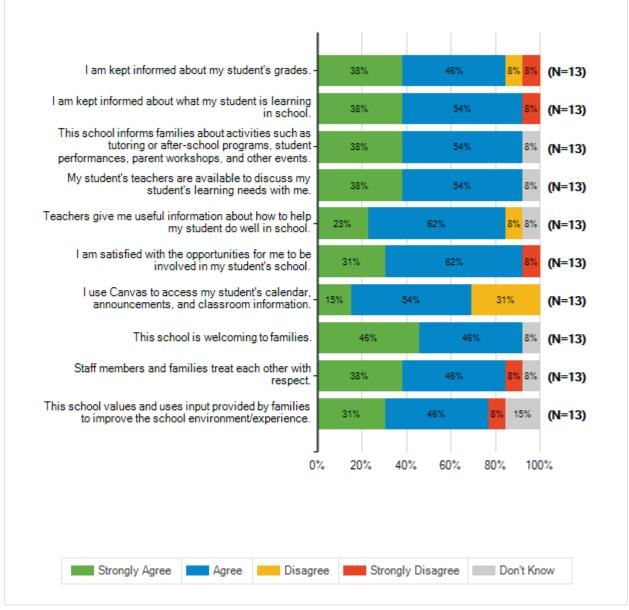


		Strongly Agree	Agree	Disagree	Strongly Disagree	Don't Know	Total Responses
	The principal and assistant	4	7	0	0	2	
a)	principal(s) make decisions that are in the best interests of all students.	31%	54%	0%	0%	15%	13
	The principal and assistant principal(s) clearly	4	7	1	0	1	
b)	communicate the school's goals for the upcoming school year.	ol 31% 54% 8%		8%	0%	8%	13
	The principal and assistant principal(s) are visible on	4	6	0	0	3	
(c)	campus throughout the school day.	31%	46%	0%	0%	23%	13
	The principal and assistant	4	8	0	0	1	
d)	principal(s) are visible at school events.	31%	62%	0%	0%	8%	13
	The principal and as decisions that are			31%	54%	15% (	N=13)
	The principal and ass		students.	31%	54%	15% (	N=13)
	communicate the school		school year.	31%	54%	<mark>8%</mark> 8% (	N=13)
	The principal and assista on campus th	nt principal ( roughout the	s) are visible school day.	31%	46%	23% (	N=13)
	The principal and assista		s) are visible _ hool events.	31%	62%	8% (	N=13)
			ſ				
			-	20% 4	40% 60%	80% 100%	



	en you have had an issue o	Strongly Agree	Agree	Disagree	Strongly Disagree	Don't Know	Total Responses
		1	1	0	1	0	Responses
a)	he or she was available to talk to you.	33%	33%	0%	33%	0%	3
	he or she was courteous	2	1	0	0	0	
	and listened to your concerns.	67%	33%	0%	0%	0%	3
	he or she responded to	2	1	0	0	0	
	your concerns in a professional manner.	67%	33%	0%	0%	0%	3
	he or she resolved your concerns.	1	2	0	0	0	
d)		33%	67%	0%	0%	0%	3
				3378	33.8	3370	(N-3)
	he or she wa	as available to	otalk to you	33%	33%	33% (	N=3)
	he or she was court	eous and liste	ened to your _ concerns.	67%		33% (	N=3)
	he or she respon	ded to your co professio	oncerns in a mal manner.	67%	,	33% (	N=3)
	he or she	e resolved yo	ur concerns	33%	67%	. (	N=3)
			۲ ۵%	20%	40% 60%	80% 100%	

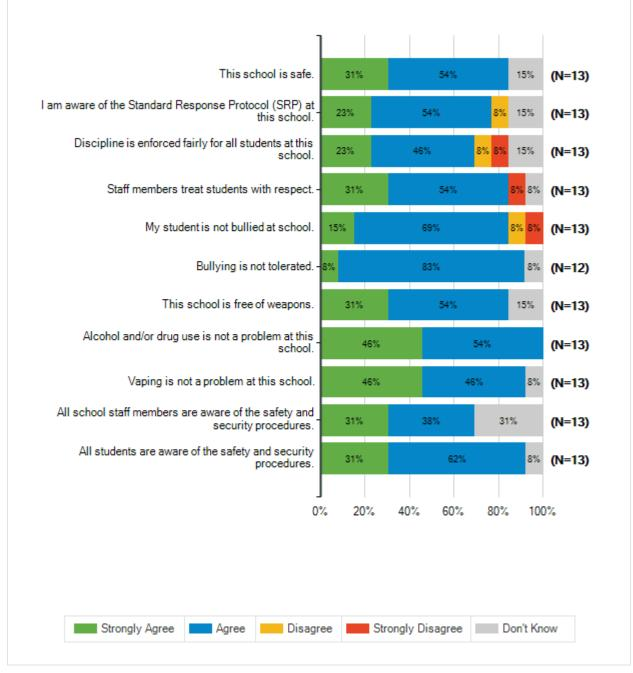
	low are statements about the ase think about your experience			you und your t		,	opona,
		Strongly Agree	Agree	Disagree	Strongly Disagree	Don't Know	Total Responses
		5	6	1	1	0	
a)	I am kept informed about my student's grades.	38%	46%	8%	8%	0%	13
	I am kept informed about	5	7	0	1	0	
b)	what my student is learning in school.	38%	54%	0%	8%	0%	13
	This school informs families about activities such as tutoring or after-school programs, student	5	7	0	0	1	
(c)	programs, student performances, parent workshops, and other events.	38%	54%	0%	0%	8%	13
	My student's teachers are available to discuss my student's learning needs with me.	5	7	0	0	1	
d)		38%	54%	0%	0%	8%	13
	Teachers give me useful	3	8	1	0	1	
e)	information about how to help my student do well in school.	23%	62%	8%	0%	8%	13
	I am satisfied with the	4	8	0	1	0	
(f)	opportunities for me to be involved in my student's school.	31%	62%	0%	8%	0%	13
	I use Canvas to access my	2	7	4	0	0	
g)	student's calendar, announcements, and classroom information.	15%	54%	31%	0%	0%	13
	This asked is unleaving to	6	6	0	0	1	
(h)	This school is welcoming to families.	46%	46%	0%	0%	8%	13
	Staff members and familia	5	6	0	1	1	
(i)	Staff members and families treat each other with respect.	38%	46%	0%	8%	8%	13
	This school values and uses	4	6	0	1	2	
(j)	input provided by families to improve the school environment/experience.	31%	46%	0%	8%	15%	13



How strongly do you agree or disagree with each of the following statements?

Below are statements related to safety and behavior. As you respond, please think about your experiences this school year.

		Strongly Agree	Agree	Disagree	Strongly Disagree	Don't Know	Total Responses
		4	7	0	0	2	
(a)	This school is safe.	31%	54%	0%	0%	15%	13
	I am aware of the Standard	3	7	1	0	2	
b)	Response Protocol (SRP) at this school.	23%	54%	8%	0%	15%	13
		3	6	1	1	2	
(c)	Discipline is enforced fairly for all students at this school.	23%	46%	8%	8%	15%	13
	Staff members treat students	4	7	0	1	1	
d)	with respect.	31%	54%	0%	8%	8%	13
		2	9	1	1	0	
e)	My student is not bullied at school.	15%	69%	8%	8%	0%	13
		1	10	0	0	1	
(f)	Bullying is not tolerated.	8%	83%	0%	0%	8%	12
	This school is free of	4	7	0	0	2	
(g)	weapons.	31%	54%	0%	0%	15%	13
	Alcohol and/or drug use is not	6	7	0	0	0	
h)	a problem at this school.	46%	54%	0%	0%	0%	13
	Vaping is not a problem at	6	6	0	0	1	
(i)	this school.	46%	46%	0%	0%	8%	13
	All school staff members are	4	5	0	0	4	
(j)	aware of the safety and security procedures.	31%	38%	0%	0%	31%	13
	All students are aware of the	4	8	0	0	1	
(k)	safety and security procedures.	31%	62%	0%	0%	8%	13



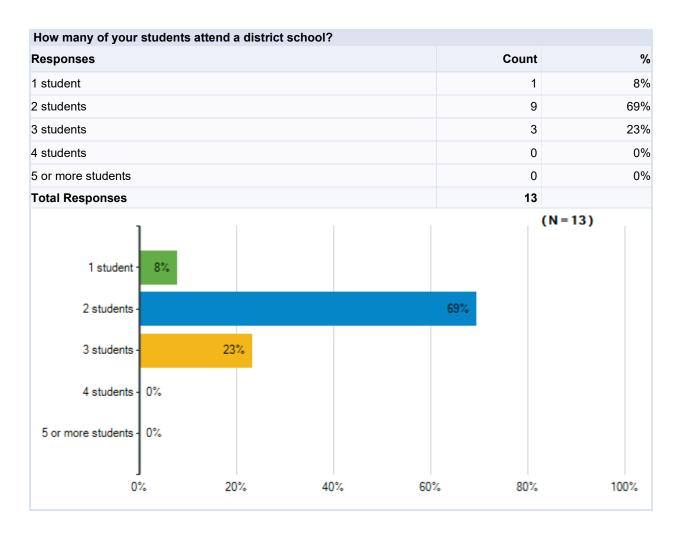
		Strongly Agree	Agree	Disagree	Strongly Disagree	Don't Know	Total Responses
		6	7	0	0	0	
a)	My student's school is clean.	46%	54%	0%	0%	0%	13
	My student has the resources	5	7	0	0	1	
b)	My student has the resources needed for classes.	38%	54%	0%	0%	8%	13
	My student's school is well- maintained, with working air	5	8	0	0	0	
c)	conditioning and heat, adequate lighting, and well- kept grounds.	38%	62%	0%	0%	0%	13
	My student has the resou	irces needed	for classes	28%	5,6%	Q	N=12)
	My student has the resou	irces needed	for classes	38%	54%	8% (	N=13)
My student has the resources needed for My student's school is well-maintained, wi air conditioning and heat, adequate lig		at, adequate		38%	62	% (	(N=13)
			F				

Culture and ClimateThinking about Bowie Elementary , how strongly do you agree or disagree with each of the following statements?

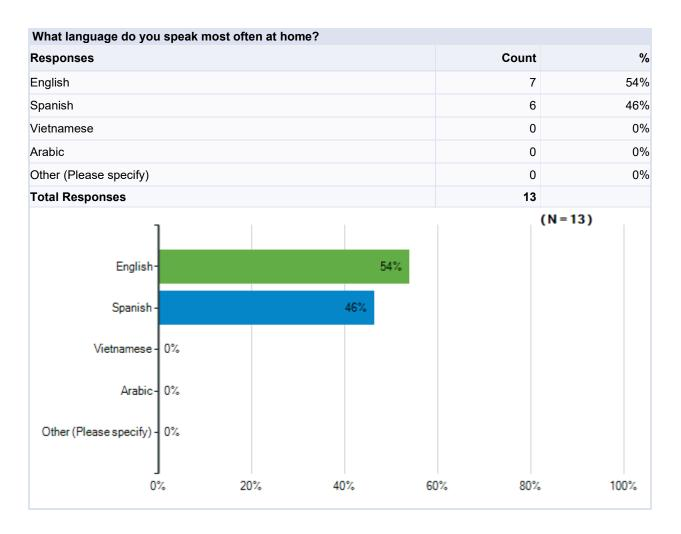
Culture and ClimateThinking about Bowie Elementary , how strongly do you agree or disagree with each of the following statements?

		Strongly Agree	Agree	Disagree	Strongly Disagree	Don't Know	Total Responses
	School leaders and staff at my student's school are	4	8	0	1	0	
(a)	welcoming to families of all cultures.	31%	62%	0%	8%	0%	13
	School leaders and staff at my student's school are	5	6	0	1	1	
(b)	welcoming to families of all economic backgrounds.	38%	46%	0%	8%	8%	13
	School leaders and staff at my student's school are	5	7	0	1	0	
	welcoming to families of all races/ethnicities.	38%	54%	0%	8%	0%	13
	School leaders and staff at my student's school are welcoming to families of all	4	7	0	1	1	
(d)	welcoming to families of all religions.	31%	54%	0%	8%	8%	13
	School leaders and staff at my student's school are	4	8	0	1	0	
(e)	welcoming to families who speak languages other than English.	Icoming to families who eak languages other than 31% 62%		0%	8%	0%	13
	School leaders and staff a welcoming	at my student's to families of a	school are _ all cultures.	31%	62%	8% (	N=13)
	School leaders and staff	to families of a	all cultures.				
	welcoming to families of a	II economic bao	ckgrounds. 7	38%	46%	8% 8% (	N=13)
	School leaders and staff a welcoming to famili	at my student's es of all races/	school are ethnicities.	38%	54%	8% (	N=13)
	School leaders and staff a welcoming	at my student's to families of a	school are Il religions.	31%	54%	<mark>8%</mark> 8% (	N=13)
	School leaders and staff a welcoming to families who sp	at my student's beak languages	school are other than - English.	31%	62%	8% (	N=13)
			J				
			0%	20% 4	40% 60%	80% 100%	
	Strongly Agree	Agree	Disagre	e Strong	gly Disagree	Don't Knov	v

Responses			Count	%
Pre-Kindergarten			0	0%
Kindergarten			1	8%
Grade 1			0	0%
Grade 2			0	0%
Grade 3			3	23%
Grade 4			3	23%
Grade 5			6	46%
Grade 6			0	0%
Grade 7			0	0%
Grade 8			0	0%
Grade 9			0	0%
Grade 10			0	0%
Grade 11			0	0%
Grade 12			0	0%
Total Responses			13	0,
			(N=1	3)
Pre-Kindergarten - 0% Kindergarten - 8% Grade 1 - 0% Grade 2 - 0% Grade 3 - Grade 4 - Grade 5 - Grade 5 - Grade 6 - 0% Grade 7 - 0% Grade 8 - 0% Grade 9 - 0% Grade 10 - 0% Grade 11 - 0%	23%	46%		
Grade 12 - 0%				



	ibsp bes your student receive any of the following service	s at this scho	012		
DU	es your student receive any of the following service	s at this scho	Yes	No	Total Response
			4	9	
(a)	Special Education		31%	69%	13
			6	7	
b)	English Language Learner		46%	54%	13
			4	9	
(c)	Gifted Education		31%	69%	13
			3	10	
(d)	Disability Accommodations (504 Plan)		23%	77%	13
	Special Education-	5176	63	70	(N=13)
	Special Education-	31%	691	%	(N=13)
	English Language Learner -	46%		54%	(N=13)
	Gifted Education -	31%	691	%	(N=13)
	Disability Accommodations (504 Plan)-	23%	77%		(N=13)
	<b>ر</b> 00	6 20% ·	40% 60%	80% 1	00%
	Yes	No			



What are the best ways for the school to	Communicato	inter you abo	_		
Responses			(	Count	%
Mail				2	15%
Email				10	77%
Telephone				9	69%
Website				1	8%
Notices brought home by student				4	31%
In-person meetings				7	54%
Other (Please specify)				1	8%
Total Unique Responses				13	
Total Responses				34	
Mail - 15 Email - Telephone - Website - 8% Notices brought home by student - In-person meetings - Other (Please specify) - 8%	31%	54	69%	77%	
] 0%	20%	40%	60%	80%	100%

**Note:** Multiple answers per participant possible. Percentages added may exceed 100 since a participant may select more than one answer for this question.

Responses				Count	t	%	
Email				13	3	100%	
District All-Call system (Skylert)				C	)	0%	
District website				C	)	0%	
Facebook				C	)	0%	
Twitter				0			
Notice brought home by student				0			
From another parent				C	)	0%	
From a District employee				C	)	0%	
Local news media (TV, radio, newspaper, website	)			C	)	0%	
ther (Please specify)				C	)	0%	
Total Responses				13	3		
	1	1	1	1	(N=13)		
Email	-				100%		
District All-Call system (Skylert)	- 0%						
District website	- 0%						
Facebook	- 0%						
Twitter	- 0%						
Notice brought home by student	t- 0%						
From another parent	- 0%						
	1						
From another parent	- 0%						
From another parent From a District employee	- 0% - 0%						